Creating less waste with smart designs

# **Green-Pax** Packaging solutions



# Table of content

01	Introduction	3
02	Product overview	4
03	Modular folding box	5
04	Square tube box	10
05	Table box	14
06	Buffer box	19
07	Euro box	23
08	Protective packaging materials	27
09	Contact	28

Creating less waste with smart designs

## Introduction What we do

### Safe & sustainable plant packaging for e-commerce

#### **Eco-friendly**

Our boxes are super eco-friendly. We used a minimum of cardboard, trimmed down the weight and put in a system that allows you make maximum use of the space inside. Good news: our boxes are made of recycled materials. Even better news: they are in turn 100 % recyclable as well. All of our boxes are FSC-certified





#### Making impact together

We make a positive climate contribution through our sustainable forestryprojects. For every 10.000 boxes we make, we plant 77 trees. And we take over those trees for 30 years too. Well, not us personally to be honest, but Land Life Company. This way we turn deserts into forests, regenerating biodiversity in the area.



### Product overview Assortment

### 3 types of boxes for all your plants

#### Modular folding boxes

Designed to suit your needs, these boxes allow you to send many different plants to your customers. Our patented Click system makes adding different inserts a breeze. Just click and pack, no hassle.



The tube box is assembled in one swift move and can be used as blister packaging. Since this box has integrated fxing points, you don't need any additional inserts to safely pack your plant. Unpacking is also a breeze: using the pullstrip, customers can easily extract their

Square tube boxes

green goods from the box.



### Table boxes

These boxes are perfectly suited for quickly packing multiple plants. Fitting points are placed every 3 cm, giving you the possibility to pack plants in many different combinations. Just click your insert in the box and tape it shut with our paper tape. That's plastic free packing!





# Modular folding box How it works



#### How it works

- 1. Fold the insert and place it in the box. Place the plant in the insert
- 2.Click the taps on the side of the box to the inside in the insert.



# Modular folding box HOW it works

### Play the video to see how you can fold the box







## Modular folding box Overview

#### Each plant type in a box

Using our 30x30 surface and our patented click system you can easily pack different plant types in a single outer stock





#### Make sets packable

Looking to easily and quickly ship sets of plants? Use our inserts to get the job done. Just slide the plants in an insert and click them in the box. Safe and sound, no hassle

#### Make the most out of your order

Our modular systems allow you to place your boxes on the bottom of your folding. This gives you enough room to ship ceramics or other added value along with your existing order.






# Modular folding box

### **Options & measurements**

Product nr.	Measurement (LxWxH) cm	Quality	QTY pallet	Print	Pallet size mm	Video
MF-BOX-30-60	30x30x60	EE-Flute, Folding, Box with a door	620	Yes	1200x1600x2200	<u>Link</u>
MF-BOX-30-70	30x30x70	EE-Flute, Folding, Box with a door	620	Yes	1200x1600x2200	<u>Link</u>
MF-BOX-30-90	30x30x90	EE-Flute, Folding, Box with a door	620	Yes	1292x1600x1800	<u>Link</u>
MF-BOX-30-98	30x30x98	EE-Flute, Folding, Box with a door	620	Yes	1292x1600x1800	<u>Link</u>
MF-BOX-30-118	30x30x118	EE-Flute, Folding, Box with a door	520	Yes	1292x1600x1800	<u>Link</u>
MF-BOX-30-130	30x30x130	EE-Flute, Folding, Box with a door	520	Yes	1292x1600x1800	<u>Link</u>
MF-BOX-34-157	34×34×157	EE-Flute, Folding, Box with a door	520	Yes	2414x1452x1800	<u>Link</u>
MF-BOX-34-174	34x34x174	EE-Flute, Folding, Box with a door	520	Yes	2414x1452x1800	<u>Link</u>



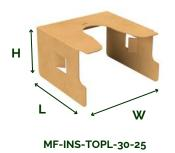


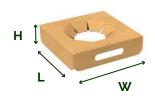


# Folding boxes inserts

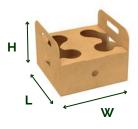
### **Options & measurements**

Product nr.	Measurement (LxWxH) cm	Quality	QTY pallet	Pallet size mm	Explanation video	Example video
MF-INS-DIV-30-60	30x30x15	EE-Flute, Divider	2200	1278x850x2100	<u>Link</u>	<u>Link</u>
MF-INS-STOR-30-60	30x30x30	EE-Flute, Storage box	540	1200x973x2200	<u>Link</u>	<u>Link</u>
MF-INS-POD-30-25	30x30x25	EE-Flute, Box insert	550	1256x1000x1800	<u>Link</u>	<u>Link</u>
MF-INS-POD-34-30	34x34x30	EE-Flute, Box insert	550	1256x1000x1800	<u>Link</u>	
MF-INS-BASE-30-5	30x30x5	EE-Flute, Star insert	3900	1278x850x2100	<u>Link</u>	<u>Link</u>
MF-INS-TOPL-30-25	30x30x25	EE-Flute, Top insert large	2600	1332x800x2200	<u>Link</u>	<u>Link</u>
MF-INS-DTOPL-34-30	34x34x30	EE-Flute, Double top insert large	650	1200x800x2200	<u>Link</u>	
MF-INS-DTOPM-30-25	30x30x25	EE-Flute, Double top insert medium	650	1200x800x2200	<u>Link</u>	
MF-INS-TOPM-30-17	30x30x17	EE-Flute, Top insert medium	650	1282x800x2200	<u>Link</u>	<u>Link</u>
MF-INS-S4P-30-15	30x30x15	EE-Flute, Inset box 4 plants	900	1200x800x2200	<u>Link</u>	<u>Link</u>





MF-INS-BASE-30-5



MF-INS-S4P-30-15

### Play this video to see the different inserts and how to fold them



# Square tube box HOW it works



#### How it works

- 1. Fold the tube box and place the plant in the box from the top. And close the top.
- 2.Click the two triangles to the inside which will hold the plant on its place.



# Square tube box HOW it works

### Play the video to see how you can fold the box & inserts







## Square tube box OVErview

#### Designed for bulk

Shipping multiple orders consisting of the same plant? Because of its efficient design, the tube box is perfectly suited to handle large orders.





### Fragile items? No problem

Use our protective wrapping paper to protect your plants and small pots during transport. Especially efficient when using one of our large tube-box models.

#### Treat your customers

Our boxes are also easy and safe for your customers to unpack. Since they open from the bottom, chance for damage while unpack while unpacking is minimized.





# Square tube box

### **Options & measurements**

Product nr.	Measurement (LxWxH) cm	Quality	QTY pallet	Pallet size mm	Video
ST-BOX-RSC-24-135	24x24x135	B-Flute, Tape closure	550	1200x1500x1800	<u>Link</u>
ST-BOX-RSC-22-127	22x22x127	EE-Flute, Tape closure	300	1200x1500x1800	<u>Link</u>
ST-BOX-AL-22-98	22x22x98	EB-Flute, Autolock	300	1200x800x1800	<u>Link</u>
ST-BOX-AL-18.5-98	18.5x18.5x98	EB-Flute, Autolock	300	1200x800x1800	<u>Link</u>
ST-BOX-AL-16.5-59	16.5x16.5x59	B-Flute, Autolock	540	1200x800x1800	<u>Link</u>
ST-BOX-AL-14-75	14x14x75	B-Flute, Autolock	720	1200x1000x1800	<u>Link</u>
ST-BOX-AL-13-59	13x13x59	E-Flute, Autolock	1160	1200x800x1800	<u>Link</u>







# Table box How it works





#### How it works

- 1. Place the insert in the box and click the side taps of the outer box in the insert.
- 2. Place the plants in the inserts. Repeat the proces depending on how many plants you want to transport.



# Table box How it works

### Play the video to see how you can fold the box & inserts







## Table box Overview

#### **Endless combinations**

The pattented pressure points along the length of the box allows the use of many different inserts. Many shipping combination of plants or ceramics are possible.





#### **Compact sets**

The larger boxes have a circumference of 30 x 30 cm, and the smaller boxes a circumference of 30 x 15 cm. With this smaller version you can easily place a set of 4, 3, 2 or 1 plants.

#### Safe and sound

Packing fragile items such as pots is no problem. Use our different inserts along with our protective wrapping paper to ensure a safe journey.





## Table box Options & measurements

Product nr.	Measurement (LxWxH) cm	Quality	QTY pallet	Print	Pallet size mm	Video
TL-BOX-15-60	60x30x15	EE-Flute, Tape closure, Horizontal box	520	Yes	1200x926x1800	Link
TL-BOX-15-90	90x30x15	EE-Flute, Tape closure, Horizontal box	260	Yes	1200x800x1800	Link
TL-BOX-30-90	90x30x30	EE-Flute, Tape closure, Horizontal box	340	Yes	1200x800x2200	Link
TL-BOX-15-117	117x30x15	EE-Flute, Tape closure, Horizontal box	520	Yes	1200x1600x1800	Link
TL-BOX-30-117	117x30x30	EE-Flute, Tape closure, Horizontal box	520	Yes	1200x1600x1800	Link
TL-BOX-30-127	127x30x30	EE-Flute, Tape closure, Horizontal box	220	Yes	1400x800x2192	Link





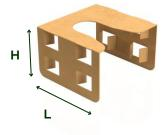




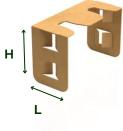
# Table boxes inserts

### **Options & measurements**

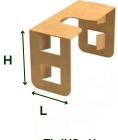
Product nr.	Measurement (LxH) cm	Quality	QTY pallet	Pallet size mm	Example video
TL-INS-2H-15	15x30	EE-Flute, Horizontal box, 2 plant insert	3900	1200x800x1800	Link
TL-INS-1H-15	15x30	EE-Flute, Horizontal box, 1 plant insert	3900	1200x800x2200	Link
TL-INS-1H-30	30x30	EE-Flute, Horizontal box, 1 plant insert	2200	1200x800x2200	Link
TL-INS-DIV-H-30	30x30	EE-Flute, Horizontal divider insert	2200	1200x800x1800	Link
TL-INS-CER-2H-15	15x30	EE-Flute, Ceramic insert	1650	1200x800x1800	Link



TL-INS-1H-30



TL-INS-2H-15



TL-INS-1H-15





# Buffer box How it works



#### How it works

- 1. Fold the inserts and place them in the box. Place the pot in the box
- 2. Secure the system by putting the top insert on and close the box



# Buffer box How it works

### Play the video to see how you can fold the box & inserts







## Buffer box Overview

#### **Buffer for ceramics**

The inserts creates a buffer of air that protects ceramic pots and other fragile items from direct impact. This ensures that your goods arrive in one piece.





### Customizability

The inserts are easily adjustable to the shape and size of both the pot/plant and package. When the insert is too big, simply tear off a piece.

### **Integrated** system

The inserts connects seamlessly with the outer box, providing a completely integrated system that is easy to use and allows plant and pot to be transported to the customer together.





# Buffer box Options & measurements

Product nr.	Measurement (LxWxH) cm	Quality	QTY pallet	Pallet size mm	Video
BB-BASE-313-313	31.3x31.3	EB-flute	3900	t.b.d.	Link
BB-BASE-384-384	38.4x38.4	EB-flute	2600	t.b.d.	Link
BB-BASE-455-455	45.5×45.5	EB-flute	t.b.d.	t.b.d.	Link
BB-BASE-526-526	52.6x52.6	EB-flute	t.b.d.	t.b.d.	Link
BB-BOX-313-313-350	31.3x31.3x35	EB-flute, tape closure	t.b.d.	t.b.d.	Link
BB-BOX-313-313-650	31.3x31.3x65	EB-flute, tape closure	500	t.b.d.	Link
BB-BOX-384-384-450	38.5x38.5x45	EB-flute, tape closure	250	t.b.d.	Link
BB-BOX-384-384-550	38.5x38.5x55	EB-flute, tape closure	250	t.b.d.	Link
BB-BOX-455-455-450	45.5×45.5×45	EB-flute, tape closure	250	t.b.d.	Link
BB-BOX-455-455-600	45.5x45.5x60	EB-flute, tape closure	t.b.d.	t.b.d.	Link
BB-BOX-455-455-850	45.5x45.5x85	EB-flute, tape closure	t.b.d.	t.b.d.	Link
BB-BOX-526-526-600	52.6x52.6x60	EB-flute, tape closure	t.b.d.	t.b.d.	Link
BB-BOX-526-526-850	52.6x52.6x85	EB-flute, tape closure	t.b.d.	t.b.d.	Link
BB-COL-071-150-12P	7.1x15	EB-flute, 12 pieces	1160	t.b.d.	Link
BB-COL-071-200-12P	7.1x20	EB-flute, 12 pieces	1160	t.b.d.	Link
BB-COL-071-250-12P	7.1x25	EB-flute, 12 pieces	1160	t.b.d.	Link



# Euro box How it works



#### How it works

- 1. Fold the insert and place the goods in the insert. Close the insert with tape and stack them on top of each other if necessary.
- 2. Place the insert in the package, tape the closure and use the pressure points to secure the inserts.



## Euro box How it works

### Play the video to see how you can fold the box & inserts







## <sup>Euro box</sup> Overview

### Large shipments

The eurobox allows you to ship several (large) products in one package. The different inserts allow for endless combinations.





#### Safe and secure

Several pressure points on the corners of the outer box allow the inserts to be secured and your goods are safe during shipment.

#### Easy to use

This packaging solution is simple to use due to a number of clever features. For example, it is possible to open one flap of the outer box further to create more space when packing.





## Euro box Options & measurements

Product nr.	Measurement (LxWxH) cm	Quality	QTY pallet	Pallet size mm	Video
EB-BOX-AL-40/30-127	39.5x29.5x127.4	EE-flute, autolock	t.b.d.	t.b.d.	Link
EU-BOX-RSC-40-30-128	40x30x128	EB-flute, tape closure	t.b.d.	t.b.d.	Link
EU-BOX-RSC-60-40-128	60x40x128	EB-flute, tape closure	t.b.d.	t.b.d.	Link
PB-BOX-FUL-60/40-120	60x40x120	EB-flute, fullflap	t.b.d.	t.b.d.	Link





# Protective packaging material

### Protective kraftpaper (for soil & moisture)

Product nr.	Measurement (LxH) cm	Quality	QTY pallet	Pallet size	Example video
PPM-PAP-SHEET-50-60	15x60 cm 10 kg	Waterproof Paper sheets bundel	65	Euro pallet	Link
PPM-PAP-ROL-200	200m 6kg	Waterproof Paper on roll	100	Euro pallet	Link





### Protective kraftpaper (for glass and ceramics)

Product nr.	Measurement (LxH) cm	Quality	QTY pallet	Pallet size	Example video
PPM-PAP-XPAD-90-300	300m 90g	Protective kraftpaper bundle	24 bundle	Euro pallet	Link
PPM-PAP-XPAD-70-360	360m 70g	Protective kraftpaper bundle	24 bundle	Euro pallet	Link







Creating less waste with smart designs

Contact

+31 6 40507534 steef@click-pax.com

Woutersweg 16, 2691PR 's-Gravenzande Zuid-Holland, The Netherlands

www.click-pax.com

